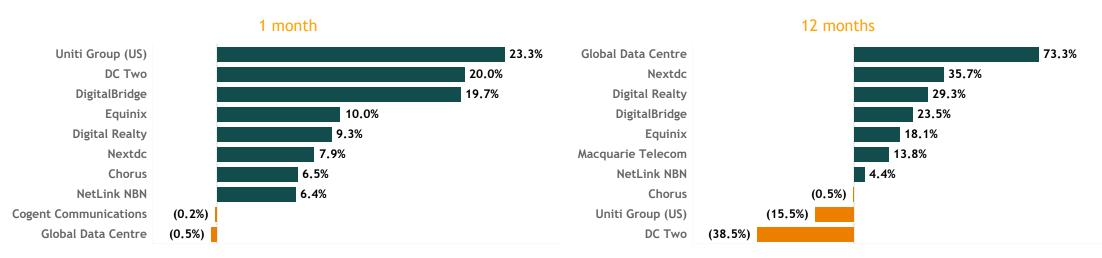


Summary Detailed

June Year End Calendar Year

### Last Share Price & Daily Change (%)



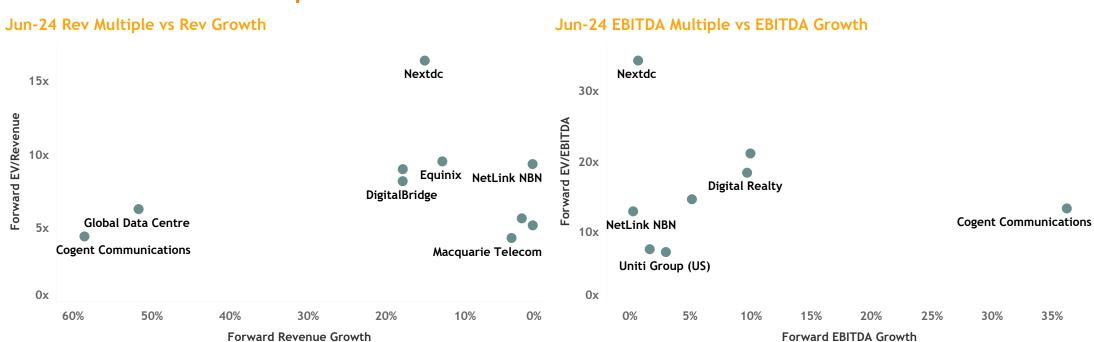
Note: Only top 5 and bottom 5 movers from the list are shown

#### **Valuation Metrics**

	EV/Rev		EV/EBITDA		EV/EBIT	
	FY23	FY24	FY23	FY24	FY23	FY24
Average	9.2x	7.9x	19.1x	16.2x	29.8x	30.5x
Chorus	5.3x	5.2x	7.7x	7.6x	22.3x	21.4x
Cogent Communications	7.1x	4.5x	18.2x	13.4x	36.7x	
DC Two						
Digital Realty	10.7x	9.1x	20.3x	18.5x		
DigitalBridge	9.7x	8.2x	32.0x			
quinix	10.8x	9.6x	23.3x	21.2x		55.7x
ilobal Data Centre	9.6x	6.3x				
Macquarie Telecom	4.6x	4.4x	15.4x	14.7x	42.0x	32.3x
NetLink NBN	9.5x	9.4x	13.0x	13.0x	30.6x	31.4x
lextdc	18.9x	16.4x	34.7x	34.4x		
Uniti Group (US)	5.9x	5.7x	7.4x	7.2x	17.6x	11.7x

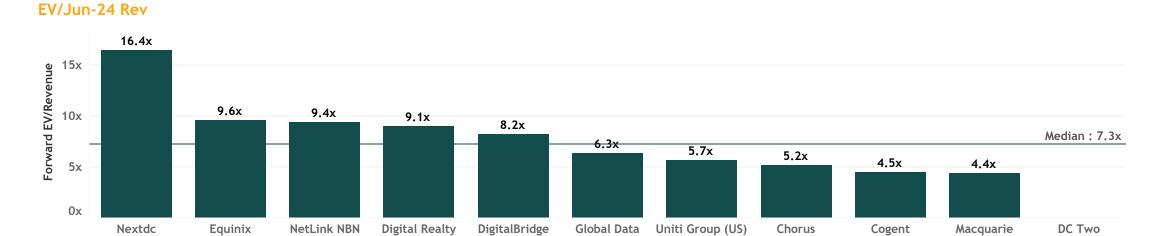
Note: Blank results are due to a lack of equity research analyst coverage, the EV/Revenue multiple being above 25x, or the EV/EBITDA & EV/EBIT being less than 0x or above 60x. Source: Broker Reports, company disclosures, Firehawk Analytics analysis.

### **Valuation Vs Growth Multiples**



Note: All EV/Revenue values greater than 25x and EV/EBITDA values greater than 60x or less than 0x were filtered out.

# **Valuation Multiples**

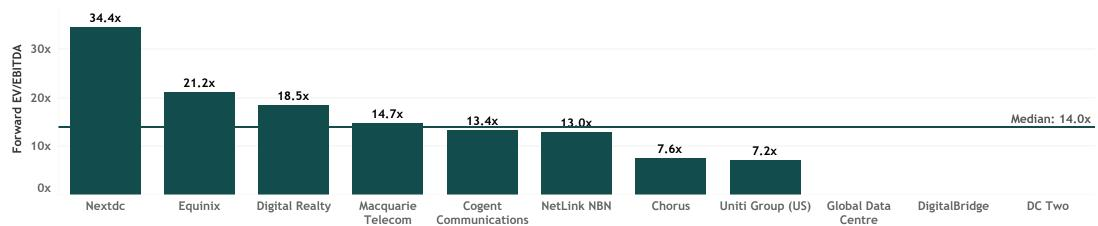


Centre

Communications

Telecom

# EV/Jun-24 EBITDA



Note: All EV/Revenue values greater than 25x and EV/EBITDA values greater than 60x or less than 0x were filtered out.

